




ISBN: 978-618-00-1442-6

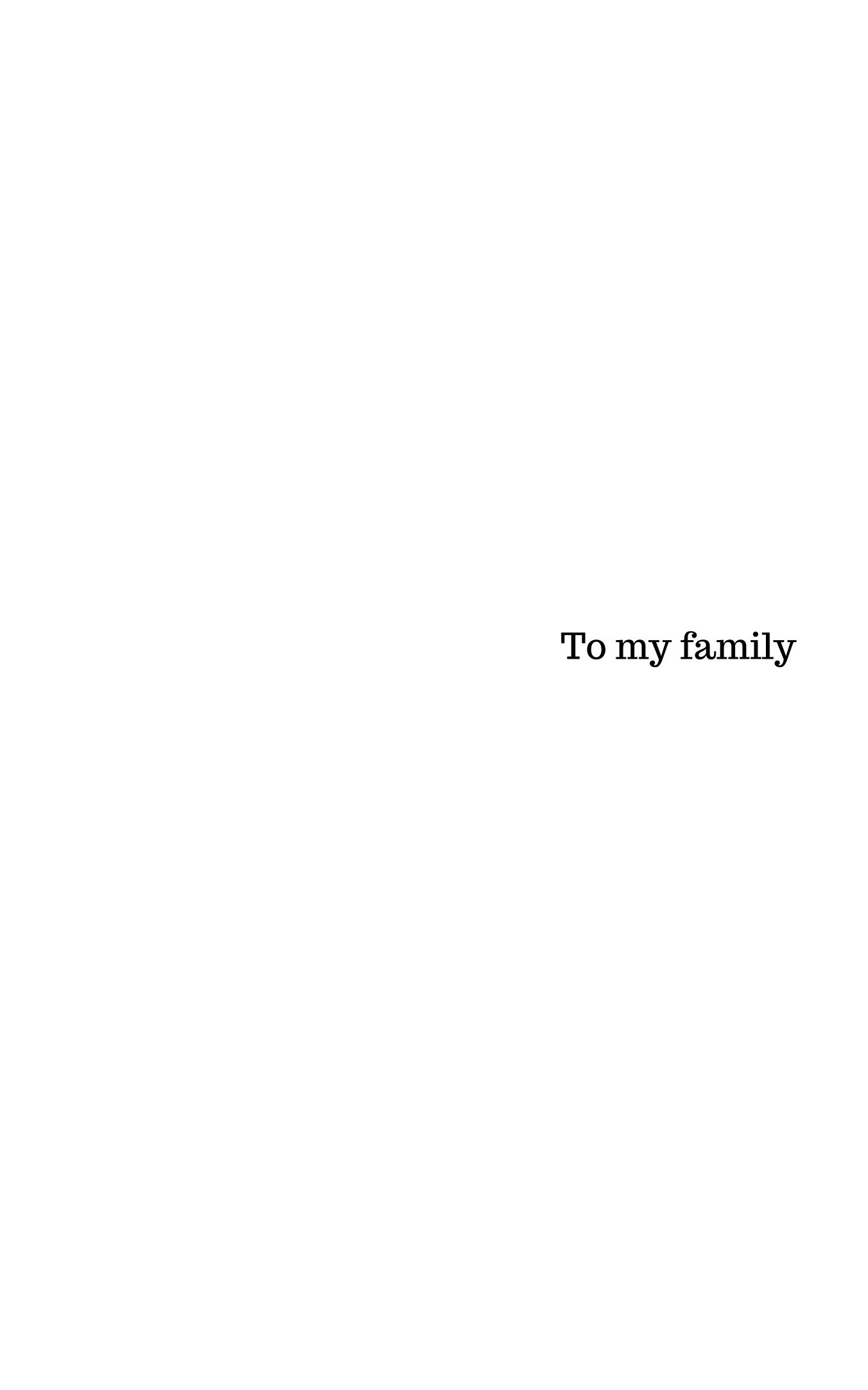


You are free to share, copy and redistribute the material in any medium or format. You can adapt and build upon material as long as you give appropriate credit to the author of the material, provide a link to the license and indicate if changes were made. You may do so in any reasonable manner, but not in any way that suggests the licensor endorses you or your use.

You may NOT use the material for commercial purposes.


The licensor cannot revoke these freedoms as long as you follow the license terms.

The Illustrations of this book are free images from Pexels (Cover and pages: 4, 6, 8, 9, 12, 14, 18, 20, 24, 26, 28, 32, 34) and Pixabay (pages: 16, 22,30,36)



Over a lagoon there is a balloon





It is a big balloon!


It is a big red balloon

It is a beautiful big red balloon

It is MY beautiful big red balloon










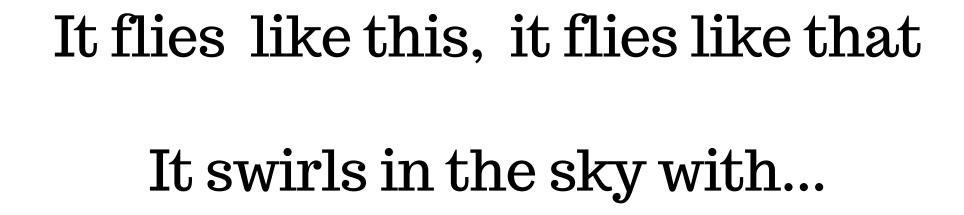









I can see your balloon
your big balloon
your big red balloon
your beautiful big red balloon






... a dancing bee fly!













I can see your balloon
your big balloon
your big red balloon
your beautiful big red balloon

It jumps like this, it jumps like that

It hops on the grass and over the road with...





... a grumpy toad!













I can see your balloon
your big balloon
your big red balloon
your beautiful big red balloon

It spins like this, it spins like that It swims across the river with...





... an eager beaver!













I can see your balloon your big balloon your big red balloon your beautiful big red balloon

It waves like this, it waves like that It moves over the hills and plays with...






... two yellow daffodils!





















I saw my balloon

my big balloon

my big red balloon

my beautiful big red balloon

having a chat with...





Lesson Plan

- 1. Read the story once.
- 2. Read the story a second time and encourage students to mime the actions of the balloon.
- 3. Put students in pairs or in groups and draw a balloon on board.
- 4. Ask students to brainstorm as many words as possible to describe the balloon and create a word cloud.
- 5. Students put these words into categories that represent opinion, size, age, shape, colour, origin, material. If there are no words for all these categories ask students to brainstorm relevant vocabulary.
- 6. Draw students' attention to the fact that there is a specific word order of adjectives in English.
- 7. Put students in pairs or in small groups. Ask them to draw three balloons and to write short sentences using adjectives from the word cloud.
- 8. Students choose one balloon and they present it to the class.
- 9. They could also mention the places they would like to go with this balloon or whether their balloon has got any magic powers, for example it can make people laugh, swim, fly, speak with animals.
- 10. Display the balloons and let students decide on the most original one.

This book is shared online by Free Kids Books at https://www.freekidsbooks.org in terms of the creative commons license provided by the publisher or author.

Want to find more books like this?



https://www.freekidsbooks.org Simply great free books -

Preschool, early grades, picture books, learning to read, early chapter books, middle grade, young adult,

Pratham, Book Dash, Mustardseed, Open Equal Free, and many more!

Always Free — Always will be!

Legal Note:

This book is in CREATIVE COMMONS - Awesome!! That means you can share, reuse it, and in some cases republish it, but <u>only</u> in accordance with the terms of the applicable license (not all CCs are equal!), attribution must be provided, and any resulting work must be released in the same manner.

Please reach out and contact us if you want more information: https://www.freekidsbooks.org/about

Image Attribution: Annika Brandow, from You! Yes You! CC-BY-SA.

This page is added for identification.