




A Coloring Book from CDC's Injury Center

Color Me Safe







When food's on the stove and it's time for a meal, cooking with care is part of the deal.




When one of the kids is at home and sick, an adult measures the right dose of medicine to help do the trick.




like scraping a knee.




No matter the distance, be it near or far, the right safety seats keep kids safe in the car.




When it's time to jump in the water and stay coo an adult always watches the kids at the pool.






The kids remember - mom and dad have always said, "Whenever you ride a bike, wear a helmet on your head."



E Įm

The Safe Family sure knows what to do to keep themselves safe - and now I do, too!



Steps you can take to prevent leading causes of child injury include:



- **Burns**
- Install and maintain smoke alarms in your home. •
- Develop and practice a family fire escape plan.
- •



- backyard swimming pools.
- Wear life jackets in and around natural bodies of water.
- bodies of water.



- soft landing surface material below.
- level, stair gates, and guard rails.
- elbow pads, and helmets when in-line skating.
- equipment.



Poisoninas

- childproof cabinets.

- labels. •

Road traffic iniuries



- Use appropriate child safety seats.
- having multiple passengers and driving at night.
- Transport children in the back seat of your vehicle.
- Make sure children wear motorcycle and bicycle helmets.

My Safe Family

Draw a picture of your own safe family!



Set your water heater's thermostat to 120 degrees Fahrenheit or lower. Use safe cooking practices, such as never leaving food unattended on the stove.

Install a four-sided isolation fence, with self-closing and self-latching gates, around

Learn cardiopulmonary resuscitation (CPR) and get recertified every two years.

Supervise young children at all times around bathtubs, swimming pools, and natural

Use playground equipment that is properly designed and maintained, and that has a

Use home safety devices, such as guards on windows that are located above ground-

Wear protective gear when playing active sports, such as wrist guards, knee and

Supervise young children at all times around fall hazards, like stairs and playground

Store medicines and other toxic products such as cleaning solutions in locked or

Put the poison control number, 1-800-222-1222, on or near every home telephone. Follow directions on the label when giving medicines to children. Read all warning

Dispose of unused, unneeded, or expired prescription drugs.


If you have a teenage driver, sign an agreement in order to limit risky driving, such as

www.cdc.gov/safechild



CS214978-A

Want to find more great books like this one?



https://www.freekidsbooks.org Simply great free books -

Preschool, early grades, picture books, learning to read, early chapter books, middle grade, young adult, Pratham, Book Dash, Mustardseed, Open Equal Free, and many more!

Always Free – Always will be!

Legal Notice: This book is in PUBLIC DOMAIN- YAY!!! That means you can reuse it in pretty much any way you wish. We greatly appreciate if you credit to us as a source by including a link to our site, https://www.freekidsbooks.org, on your post or end product, or simply leave this page in tact, so more people can enjoy great free books. Please reach out and contact us https://www.freekidsbooks.org/about if you want more information, or want to share your project with us, so we can help with promotion. Please, enjoy this, and our many more free kids books!