### SAVE THE PLANET!

### From the Learn Sight Words Series



Danielle Bruckert Zehnya Bruckert



### Learn Sight Words Save the Planet!

Learn Sight Words Series Published by Red Sky Ventures Compiled by Danielle Bruckert © Dec 2016

This work is licensed under CC-BY-NC: Creative Commons Attribution-NonCommercial-ShareAlike43.0 License. https://www.creativecommons.org/licenses/by-sa-nc/4.0

This text is free for distribution and use, please share! Any use of this material must be shared in the same or similar manner.

> Any use of this material must be attributed to: Free Kids Books – http://www.freekidsbooks.org

> > Contact the CREATOR/COMPILOR: danielle@redskyventures.org

More books like this one are available at https://www.freekidsbooks.org/danielle

This book is part of the FKB Make a Difference project https://www.freekidsbooks.org/makeadifference






# Colin Cow says: Reduce! Reuse! Recycle!



# Gerty Goat says: Always put your trash in a bin!



## Patty Penguin says: Save water and electricity.




# Wally Walrus says: Reduce your carbon footprint!

Use a bicycle, public transport, or walk.



# Peter Panda says: Use renewable energy.

# Harry Hippo says: Buy products that can be recycled.






## Morris Moose says: Plant an indigenous tree!

\*"indigenous" means native, these types will grow better in their natural environment.



# Baba Bear says: Support sustainable practices!

Make sure we all still have fish.



## Carly Cat says: Don't waste natural Resources.



# And Zenna Zebra says: Save the Planet! We only have ONE.

### Words in this book

put in and the your an only have one don't can be use buy that reduce reuse recycle always trash bin save water electricity reduce carbon footprint renewable energy products recycled. plant indigenous tree support sustainable practices waste natural resources. save planet

#### ABOUT SAVNG THE PLANET

Ask children to come up with ideas for each page on how they can follow through with the concepts suggested, and why it makes a difference:

Reduce! Reuse! Recycle! Always put your trash in a bin. Save water and electricity. Reduce your carbon footprint. Use renewable energy. Buy products that can be recycled. Plant an indigenous tree Support sustainable practices. Don't waste natural resources. Save the planet! We only have one.

Talk about some of the ways which these "green" practices can be achieved in your own lives (eg: using public transport, buying recyclable products, installing solar).

Project: Go with your parents/carers to the grocery shop and make a list of all the items that are sustainable or recyclable or that support "green" practices.

Create green awareness posters to put up at your school and local notice boards.

Create a fundrasier for supporting GoGreen, for example solar or wind at your school or community.




#### <u>ABOUT ANTI-BULLYING and ANTI-DISCRIMINATION</u> <u>Book 3 – DON'T BE A BULLY</u>

Ask children to come up with ideas for each page on how they can follow through with the concepts suggested, and why it makes a difference: Don't be a bully.

> Be fair to everyone no matter what. Treat everyone the way you want to be treated. Don't judge people for their beliefs or abilities. Support and help others. Never put someone down. Hate hurts; Love heals. Sharing is caring. Be honest, but be kind. Don't discriminate.

Talk about what discrimation means, and what types of discrimination can be present, for example:
Discrimination because of gender, disability, race, or religion.
Talk about being all-inclusive, and what it means.
Look at ways people can be insensitive about race, disability, religion, or gender without thinking.
Comment on the following and what is wrong with them:
"Cars are for boys."
"Pink is for girls."



#### <u>SHARING AND CARING ACTIVITIES</u> <u>– from Book 2 HOW TO BE HAPPY</u>

Ask children to come up with ideas for each page on how they can follow through with the concepts suggested, and why it makes a difference:

Worry less; Dance more! Take less; Give more! Consume less; Create more! Frown less, Smile more! Talk less; Listen more! Fear less; Try more! Judge less; Accept more! Watch less; Do more! Complain less; Appreciate more! Always be nice.

Appreciate more: Talk about what it means to appreciate, and have children write a list of all the things they appreciate in life.

Consume Less: Discuss sustainability and reduce, reuse, recycle concepts, ask the children to write down ideas to reduce waste, have a green day where children don't produce any waste.

Give more: Research some child welfare charities and discuss ideas of how to contribute, for example a fund raising day or project at school.



#### SHARING AND CARING ACTIVITIES from Book 1 – ALAYS BE NICE Ask children to come up with ideas for each page on how they can follow through with the actions: Always be nice. Be kind to others. Don't let others feel left out. Think about others feelings. Don't be mean, Use kind words. Help out when you can. Sharing is Caring Always say "Please". Don't forget "Thank-you".

Have a star chart and give children stars whenever another child or sibling notices their caring and sharing behaviour.

Ask children to think about how their behaviour makes others feel when they don't follow these rules.

Ask children if they can think of a time when they didn't follow these rules. How could they change their behaviour to make the situation better.



#### Other books in the BE NICE series available at http://www.freekidsbooks.org

Books in the BE NICE Series are all available as CC-BY-NC, you can use them in your school or home for lessons any way you like, and they are in flip book, editable (odg), and pdf versions on our website, here:



FKB Be Nice Series

Or see all the following sections at FKB:

FKB Values Section FKB Differences and Diversity Section FKB Emotions Section FKB Behaviour Section

### Other books in the series available at http://www.freekidsbooks.org

Books in the Learn Sight Word Series are all available as CC-BY-NC, you can use them in your school or home for lessons any way you like.



What is Christmas?

#### Hello Seal - Will You Play With Me?



3, 4, and 5 Letter Word Stories







All Seasons - Rhyming early reader

Or see all the Early Readers at: FKB Early Reader Category

Note: If you want an editable version and you can't find it on the site, feel free to write to us we will send it.



### More books like this one are available at: http://www.freekidsbooks.org





### MORE BOOKS!

Other books available by the author: FKB Books Danielle Bruckert









This book is shared online by Free Kids Books at https://www.freekidsbooks.org in terms of the creative commons license provided by the publisher or author.

### Want to find more books like this?



### https://www.freekidsbooks.org Simply great free books -

Preschool, early grades, picture books, learning to read, early chapter books, middle grade, young adult, Pratham, Book Dash, Mustardseed, Open Equal Free, and many more!

Always Free – Always will be!

Legal Note: This book is in CREATIVE COMMONS - Awesome!! That means you can share, reuse it, and in some cases republish it, but <u>only</u> in accordance with the terms of the applicable license (not all CCs are equal!), attribution must be provided, and any resulting work must be released in the same manner. Please reach out and contact us if you want more information: https://www.freekidsbooks.org/about Image Attribution: Annika Brandow, from You! Yes You! CC-BY-SA. This page is added for identification and legal purposes.

### https://www.freekidsbooks.org

Let us not underestimate the importance of books to make a difference in people's lives **#FKBMakeaDifference** Books Make a Difference





### Free Kids Books Make a Difference

K12 - Free School Textbooks - OER Resources - Books For A Cause

This eBook is part of the FKB Make a Difference Project Find out more at: https://www.freekidsbooks.org/makeadifference